

TWD 360 WP 8kg T1 Heat-Pump Dryer:



Design	
Stackable	•
Side-by-Side	•
Slot-in	•
Door hinging	right, Reversible
Convertible door hinge	•
Туре	
Product brand	T1 White Edition
Heat-pump dryer	•
Design	
Appliance color	Lotus white
Control panel color	Lotus white
Door design	Obsidian Black with white ring
Rotary selector color	Lotus White
Fascia panel version	5° inclined
Control type	Selector dial
Display	DirectSensor yellow, 7 segment
Drying results	
PerfectDry precision drying	•
FragranceDos ² fragrance system	•
Intelligent drum reversal	•
Gentle laundry care	
Honeycomb drum	•
Load in lbs. (kg)	8.0
User convenience	
Networking with Miele@home	•
Delay start up to 24 hours	•
Countdown indicator	•
Drum lighting	LED
Condensed water container	•
Integrated condensed water drainage	•
AddLoad	•
Efficiency and sustainability	
EcoDry technology	•
Maintenance-free heat exchanger	•
ProfiEco motor	•
Drying programs	
Delicates	•
Express	•
Outerwear	•
Proofing	•
Warm air/DryFresh	•
Normal	•
Woolens/Silks	•



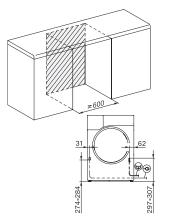
TWD 360 WP 8kg T1 Heat-Pump Dryer:

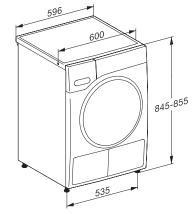


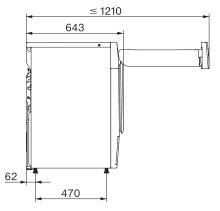
Bed Linens	•
Drying extras	
Anti-crease action	•
Gentle tumble	•
Acoustic signal	•
Quality	
Soft ribs	•
Safety	
Lock code	•
Empty out container" indicator	•
Clean filter" indication	•
Optical interface	•
Technical data	
Dimensions (width) in in. (mm)	23 1/2 (596)
Dimensions (height) in in. (mm)	33 1/2 (850)
Dimensions (depth) in in. (mm)	25 3/8 (643)
Depth with door open in in. (mm)	42 1/2 (1077)
Weight in lbs. (kg)	133 (60)
Total connected load in kW	1.00
Voltage in V	120
Fuse rating in A	15
Frequency in Hz	60
Length of supply lead in ft. (m)	6 (2)
Length of supply lead in ft. (m)	6 (2.0)
Length of supply lead in ft. (m)	6 (2)
Type of coolant	R134a
Refrigerant quantity in Ibs (kg)	1.03 (0.47)
Standard accessories	
Fragrance flacon	•
Voucher for a second fragrance flacon	•



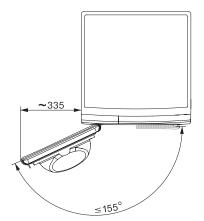
TWD 360 WP 8kg T1 Heat-Pump Dryer:







T1 installation drawing, facia 5 degree, measures in mm



T1 drawing, facia 5 degree, measures in mm

T1 drawing, facia 5 degree, measures in mm

T1 drawing, facia 5 degree, with porthole, measures in mm