

## WEK365 WCS PWash&10kg

W1 front-loader washing machine:

with QuickPowerWash and 10 kg load size for fast washing performance.



- Tested for 20 years of perfect laundry care
- Save energy in the best energy efficiency class (A)
- Cleaning cannot be faster QuickPowerWash
- Ironing made simple thanks to preironing with steam
- Gentle XXL laundry care with the 10 kg honeycomb drum



EAN: 4002516789932 / Material number: 12392780 / Old Material Number: 11EK3651GB

Construction type	
Suitable for stacking	•
Side-by-side	
Slot-in	•
Can be built-under	•
Door hinge	
5	right
Model	W/1 Obromo Edition
Product brand	W1 Chrome Edition
Front-loader	•
Spinning	1 100
Max. spin speed	1400
Rinse hold	·
Without spin function	•
Design	
Appliance colour	Lotus white
Control panel colour	Lotus white
Rotary selector colour	Lotus White / Chrome ring
Control panel version	Straight
Control type	Rotary control
Display	DirectSensor white, 7 segment
Cleaning performance	
Innovative PowerWash technology	•
CapDosing portioned dispensing	•
Gentle laundry care	
Honeycomb drum	•
Load in kg	10.0
User convenience	
Networking with Miele@home	•
Delay start up to 24 hours	•
Time left display	•
Programme sequence indicator	•
AutoClean detergent drawer	•
AddLoad	•
Efficiency and sustainability	
Energy efficiency class (A–G)	A
Weighted energy consumption per 100 operating cycles for the wash cycle in kWh	52
Weighted water consumption per cycle in I	53
Spin efficiency class	B
Acoustic airborne noise emission class (spin cycle)	A
Sound emissions during spin cycle in dB(A) re 1 pW	71
Duration of the "ECO 40–60" programme at nominal capacity	239
Power rating in off mode in W	0.40
Power rating in networked standby in W	0.80
Low temperature wash "Cold" and "20 °C"	•
Automatic load control	•
	•
Flow meter	•
Foam sensing	
ProfiEco motor	-



## WEK365 WCS PWash&10kg

W1 front-loader washing machine:

with QuickPowerWash and 10 kg load size for fast washing performance.



Wash programmes QuickPowerWash • Cottons (coloureds) • Minimum iron • Delicates • Shirts • Woollens (hand-washable) • Express 20 • Dark garments / Denim • Proofing • Drain / Spin • ECO 40-60 • Washing extras Short ٠ Pre-wash • Water plus • Additional rinse cycle • Pre-ironing with steam • Buzzer . Quality Counterweights made of cast iron • Safety Water protection system Watercontrol-System Safety lock • PIN-Code • Optical interface • Technical data Dimensions in mm (width) 596 Dimensions in mm (height) 850 Dimensions in mm (depth) 636 Appliance depth in mm with opened door 1054 Appliance depth excluding door (for building-under) in mm 600 Weight in kg 93 2.10-2.40 Total rated load in kW Voltage in V 220-240 Fuse rating in A 13 Frequency in Hz 50 Length of supply lead in m 2 Accessories included 3 Caps Voucher for Miele detergent .

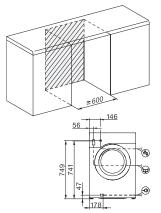
EAN: 4002516789932 / Material number: 12392780 / Old Material Number: 11EK3651GB



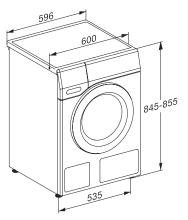
## WEK365 WCS PWash&10kg

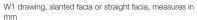
W1 front-loader washing machine:

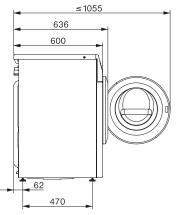
with QuickPowerWash and 10 kg load size for fast washing performance.



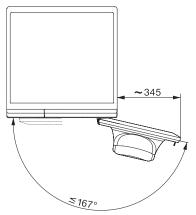
W1 installation drawing, slanted facia or straight facia, measures in mm







W1 drawing, slanted facia or straight facia, measures in mm



W1 drawing, slanted facia or straight facia, measures in mm