

## ESW 6229 X

29 cm high handleless Gourmet warming drawer with the low temperature cooking function - much more than a warming drawer.



- Ultimate enjoyment with Low temperature cooking
- Versatile use thanks to four operating modes
- Convenient and easy Touch control
- Easiest handling Push2Open
- Safe is safe Timer function with automatic switch off

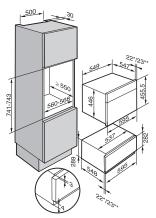
EAN: 4002515751817 / Material number: 10456440 / Old Material Number: 30622964GB

Construction type and design	
Gourmet warming drawer	•
PureLine	•
ArtLine	•
ContourLine	•
Handleless	•
Colour	Graphite grey
Operating modes	
Cup warming	•
Plate warming	•
Keeping food warm	•
Low temperature cooking	•
User convenience	
Capacity	12 place settings
Push2open mechanism	•
Fully telescopic runners for easy loading and unloading of the warming drawer	•
Control panel with sensor controls	•
Control panel with symbols	•
Stop programming	•
Timer function	•
Cleaning and care	
Flush control panel	•
Safety	
Cool front	•
Anti-slip mat	•
Safety switch-off	•
Technical data	
Appliance width in mm	595
Appliance height in mm	289
Appliance depth in mm	_ 570
Useable interior height in mm	230
Total rated load in kW	0,70
Voltage in V	230
Frequency in Hz	50-60
Fuse rating in A	10
Number of phases	1
Mains cable with plug	•
Length of supply lead in m	2,0
Accessories included	
Anti-slip mat	_ 1
Rack for increased capacity	1

## Míele

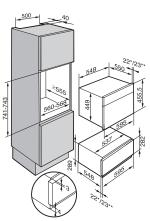
## ESW 6229 X

29 cm high handleless Gourmet warming drawer with the low temperature cooking function - much more than a warming drawer.



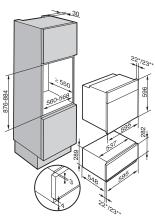
ESW 6129, ESW 6229 CLST (Installation drawing)

\* Appliances with glass front, \*\* Appliances with metal front



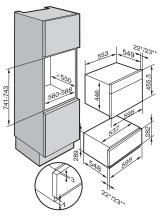
ESW 6129, ESW 6229 CLST (Installation drawing)

\* Appliances with glass front, \*\* Appliances with metal front



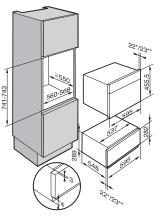
ESW 6129, ESW 6229 CLST (Installation drawing)

\* Appliances with glass front, \*\* Appliances with metal front



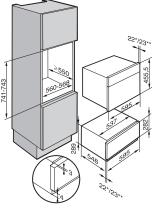
ESW 6129, ESW 6229 CLST (Installation drawing)

\* Appliances with glass front, \*\* Appliances with metal front



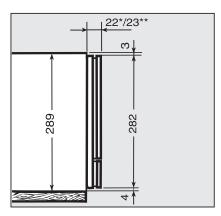
ESW 6129, ESW 6229 CLST (Installation drawing)

\* Appliances with glass front, \*\* Appliances with metal front



ESW 6129, ESW 6229 (Installation drawing)

\* Appliances with glass front, \*\* Appliances with metal front



ESW 6129 X, ESW 6229 X (Installation drawing) – bandleless

 $^{\star}$  Appliances with glass front,  $^{\star\star}$  Appliances with metal front